## Overcoming Indigenous Disadvantage

## FACT SHEET Strategic framework

Key Indicators 2011

This fact sheet includes information about the strategic framework of the Overcoming Indigenous Disadvantage report.



#### THE STRATEGIC FRAMEWORK

#### How does it work?

An action oriented framework	The framework is based on consultation, evidence and logic.
that provides an agreed basis for measuring progress.	The Prime Minister, Premiers and Chief Ministers — the Council of Australian Governments (COAG) — have approved the framework.
Based on a preventative model	It focuses on the causes of disadvantage — where targeted policies will have the greatest result.
it is an agent for change and implementation tool.	The OID report is used for planning, policy and evaluation within many Australian governments.

### What does the framework look like? (see diagram over page)

Three 'priority outcomes' sit at the top.	The outcomes are connected and should not be viewed separately.
There are two layers of indicators.	Two layers of indicators measure progress over time in helping overcome disadvantage.

#### The first layer — the 'COAG targets and headline indicators'

These indicators are high level and longer term.	12 headline indicators show progress in achieving the priority outcomes.  These high level indicators may take some time
	to change.

#### The second layer — the 7 'strategic areas for action'

These indicators are
shorter term and respond to
government actions.

Action in the strategic areas will lead to improvements in the headline indicators over time.

Indicators for each area measure whether policies and programs are making a difference.



2011

Information in this fact sheet is from Overcoming Indigenous Disadvantage: Key Indicators 2011, published by the Steering Committee for the Review of Government Service Provision. The report can be found on the Review website: www.pc.gov.au/gsp. Printed copies of the report are available from Canprint Communications (ph: 1300 889 873 or email: sales@infoservices.com.au). For further information contact the Secretariat: (03) 9653 2100, gsp@pc.gov.au.

Photos courtesy of Reconciliation Australia and Wayne Quilliam (Indigenous Governance Awards 2010).

CAUTION: Aboriginal and Torres Strait Islander people should be aware that this publication may contain images of deceased people. No inference is intended that the people or communities shown are the subject of any issue raised in the report.

## FACT SHEET

#### The strategic framework

#### **Priority outcomes**

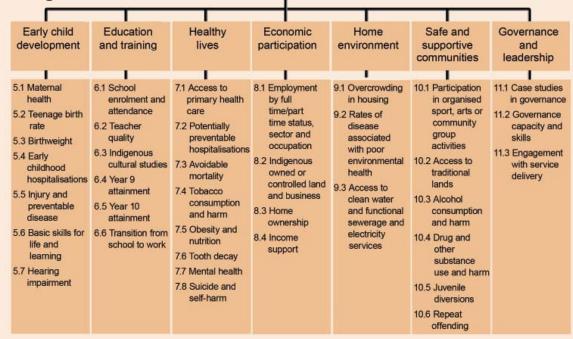
Safe, healthy and supportive family environments with strong communities and cultural identity Positive child development and prevention of violence, crime and self-harm

Improved wealth creation and economic sustainability for individuals, families and communities

#### **COAG** targets and headline indicators

#### **COAG** targets Headline indicators Post secondary education — participation and attainment Life expectancy 4.7 Young child mortality Disability and chronic disease 4.3 Early childhood education 4.9 Household and individual income Reading, writing and numeracy 4.10 Substantiated child abuse and neglect 4.5 Year 12 attainment Family and community violence 4.6 Imprisonment and juvenile detention

#### Strategic areas for action



Numbers in the framework refer to relevant sections in the main report.

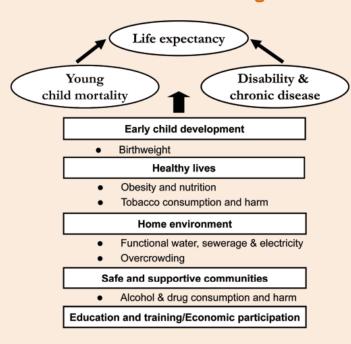
2011

Information in this fact sheet is from *Overcoming Indigenous Disadvantage: Key Indicators 2011*, published by the Steering Committee for the Review of Government Service Provision. The report can be found on the Review website: www.pc.gov.au/gsp. Printed copies of the report are available from Canprint Communications (ph: 1300 889 873 or email: sales@infoservices.com.au). For further information contact the Secretariat: (03) 9653 2100, gsp@pc.gov.au.

### **FACT SHEET**

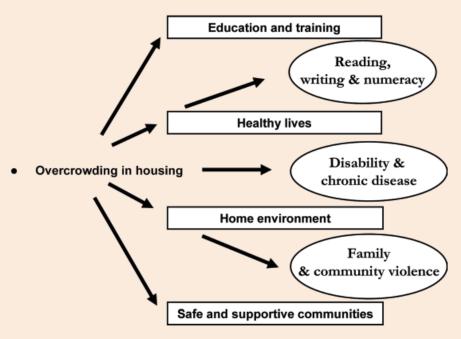
#### The strategic framework

#### Disadvantage can have multiple causes ...



Sometimes many actions are needed to get improvement in the COAG targets and headline indicators.

#### ... but some actions can have multiple effects.



Sometimes actions in a single area can result in improvements across many indicators.

# Overcoming Indigenous Disadvantage

## **FACT SHEET**

**Key Indicators 2011** 

#### The strategic framework

Case studies highlight some 'things that work'.

Not everything that matters can be captured in indicators, and some information is better presented in words, rather than numbers. In particular, community level change may not show up in State or national data. The main report includes examples of 'things that work' — activities and programs that are making a difference, often at the community level.

Governance case studies show the importance of community, organisation and government governance.

Governance generally refers to the way the members of a group or community organise themselves to make decisions that affect them as a group. It includes governance of Indigenous communities and organisations, and the governance arrangements of government itself.

The report examines the following six determinants of good Indigenous governance:

- governing institutions
- leadership
- self-determination
- capacity building
- · cultural match
- · resources.

Many Indigenous people experience multiple disadvantage.

Different aspects of disadvantage often seem to occur together — for example, poor education appears to be linked with poor employment outcomes, and both are linked with low income.

The main report identifies some aspects of disadvantage that tend to occur together. However, the analysis does not identify cause and effect (that is, it does not say that disadvantage in one area is the cause of another poor outcome).